







## Trend & Prestige Series

With five panel designs available; Microwave, S Ribbed, M Ribbed, L Ribbed and Georgian for both the Trend and Prestige sectional door, in woodgrain texture or smooth finish, in RAL9016 traffic white as standard. See pages 12-21.

The maximum size for all ribbed style doors is 6000mm wide by 3250mm high and the maximum size for a Georgian style door is 5000mm wide by 3150mm high.

Along with special RAL and non-RAL colour finishes, we offer one of the largest selections of standard RAL colours. See pages 28-29.

For an authentic look, we offer a natural wood or stone finish with over 35 options to choose from. See pages 30-31.

Thanks to advanced digital print technology, you can now have an image of your choice printed on your door panel set or choose from the many theme prints **Alutech** offer. See pages 32-33.

The frame set for the **Trend** series sectional door is finished in smooth traffic white RAL9016 as standard, with the option to upgrade to a colour coded frame. The **Prestige** series is provided with a galvanised frame set as standard, with no option to colour match.



Independent laboratory tests have proved that the **Alutech** insulated sectional door can withstand the harshest environments, with safe and reliable operation in coastal regions and heavily polluted areas.

These unique anti-corrosion properties are possible due to the thickness of the primer coating of **12-14 micron** and **16 micron** for the zinc coating, for both the **Trend** and **Prestige** series of sectional door.

The **Trend** series door panel is 40mm thick, with a thermal transmittance of **1.35 W/m 2K** and the **Prestige** is 45mm thick, with a thermal transmittance of **1.05mm2°C/W**. Panels are polyurethane-coated with integrated polymide particles **(PUR-PA)** to maintain the original appearance of the door panels.

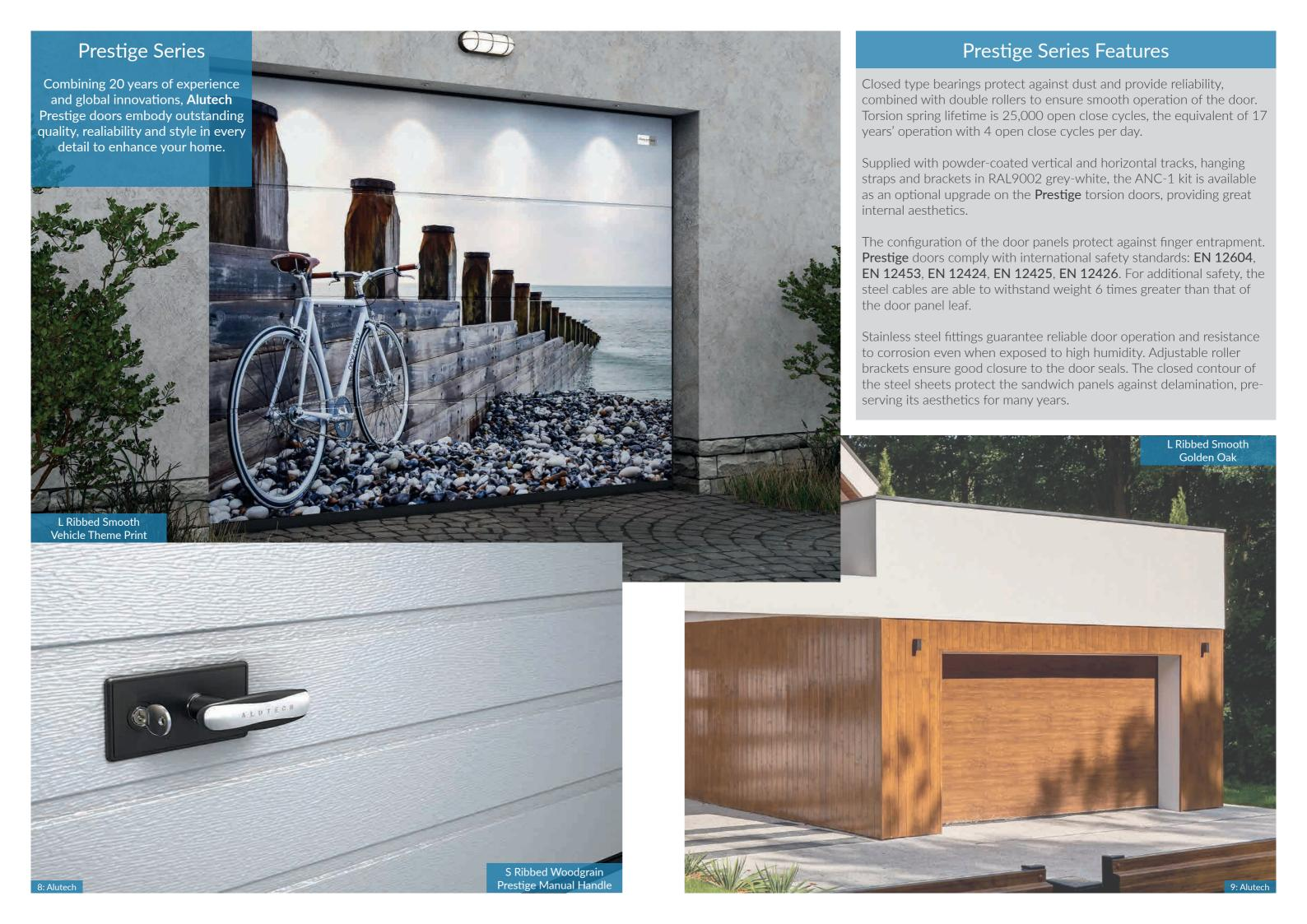
All panels comply with one of the main European safety standards (EN12604), to eliminate risk of finger trapping.







**Trend Series** 









## Microwave

An elegant microwave design, pressed on the surface of the door panels, emphasises the modern architecture of new builds.

Microwave is available for both the Trend & Prestige series in woodgrain texture only, finished in white RAL9016 as standard. As an optional upgrade, you can choose from the largest selection of standard RAL colours on offer, special RAL or non RAL colours. Standard wood effect not available. See pages 28-29.





## S Ribbed

This modern type of panel has small horizontal ribs positioned evenly, making junctions between the panels absolutely unnoticeable.

**S Ribbed** is available for both the **Trend** & **Prestige** series in woodgrain or smooth texture, finished in white RAL9016 as standard.


As an optional upgrade, you can choose from the largest selection of standard RAL colours on offer, special RAL or non RAL colours. See pages 28-29.

Or choose from the many natural wood or stone finishes on pages 30-31. You can even choose a specialised digital printed image. See pages 32-33.















# M Ribbed

M Ribbed door panel sets are designed with a medium horizontal rib to provide fantastic aesthetics for modern-day architecture.

M Ribbed is available for both the Trend & Prestige series in woodgrain or smooth texture, finished in white RAL9016 as standard.

As an optional upgrade, you can choose from the largest selection of standard RAL colours on offer, special RAL or non RAL colours. See pages 28-29.

Or choose from the many natural wood or stone finishes on pages 30-31. You can even choose a specialised digital printed image. See pages 32-33.




## L Ribbed

The large horizontal rib of the **L Ribbed** design panels will emphasise the individual style of your home and enhance kerb appeal.

L Ribbed is available for both the Trend & Prestige series in woodgrain or smooth texture, finished in white RAL9016 as standard.


As an optional upgrade, you can choose from the largest selection of standard RAL colours on offer, special RAL or non RAL colours. See pages 28-29.

Or choose from the many natural wood or stone finishes on pages 30-31. You can even choose a specialised digital printed image. See pages 32-33.











# Georgian Woodgrain White Sunrise Windows



## Georgian

The **Georgian** style panel design provides a traditional alternative, adding a special charm to your home.

**Georgian** is available for both the **Trend** & **Prestige** series in woodgrain texture only, finished in white RAL9016 as standard.

As an optional upgrade, you can choose from the largest selection of standard RAL colours on offer, special RAL or non RAL colours. See pages 28-29.

Or choose from the many natural wood or stone finishes on pages 30-31. Standard wood effect rosewood not available. You can even choose a specialised digital printed image. See pages 32-33.









The maximum dimensions of a door with a wicket in woodgrain finish or **Panoramic** series is 6000 x 3250mm. The maximum dimensions of a door with a wicket with a smooth texture is 5000 x 3250mm. Wicket door is not available for the Georgian style door.

Wicket doors require a torsion running system and are not suitable for tension spring systems.





inside face to suit the customer's specification.

Polyurethane sealing inserts are located along the door perimeter to ensure a reliable seal to the opening.



Pass doors are available in Microwave, Ribbed, Georgian and Panoramic style, in standard RAL colours and standard wood effect, as well as the natural wood and stone finishes.

There are four colour options for the pass door handle, white, greybrown, white aluminium and black.



# **Texture & Colour Options**

Woodgrain Texture RAL9016 Traffic White

Smooth Texture RAI9016 Traffic White

You Choose

All styles for both the **Trend & Prestige** series are finished in RAL 9016 traffic white as standard.

As an optional upgrade you can choose from our extensive range of standard RAL colours illustrated below, or any special RAL or non RAL colour of your choice.

**S ribbed**, **M Ribbed**, **L Ribbed** are available in either woodgrain or smooth texture.

**Microwave** & **Georgian** are only available in woodgrain texture.

## Standard Wood Effect







RAL9016 TRAFFIC WHITE RAL9001 CREAM RAL1015 LIGHT IVORY RAL8003 CLAY BROWN RAL8011 NUT BROWN RAL8028 TERRA BROWN RAL8014 BROWN RAL3000 FLAME RED

RAL3003 RUBY RED RAL3004 BURGUNDY

RAL5014 PIGEON BLUE

RAL5015 SKY BLUE RAL5010 GENTIAN BLUE RAL5011 STEEL BLUE RAL6021 PALE GREEN RAL6005 MOSS GREEN

RAL6009 FIR GREEN RAL9004 SIGNAL BLACK

RAL9005 JET BLACK RAL7016 ANTHRACITE GREY

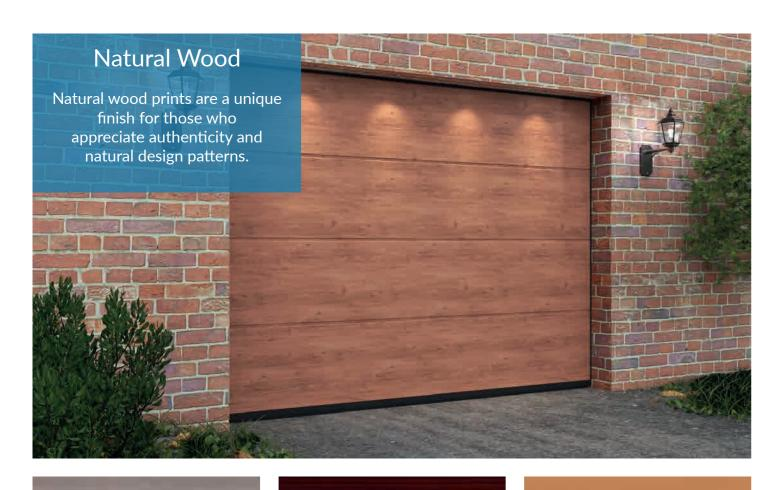
RAL7024 GRAPHITE GREY

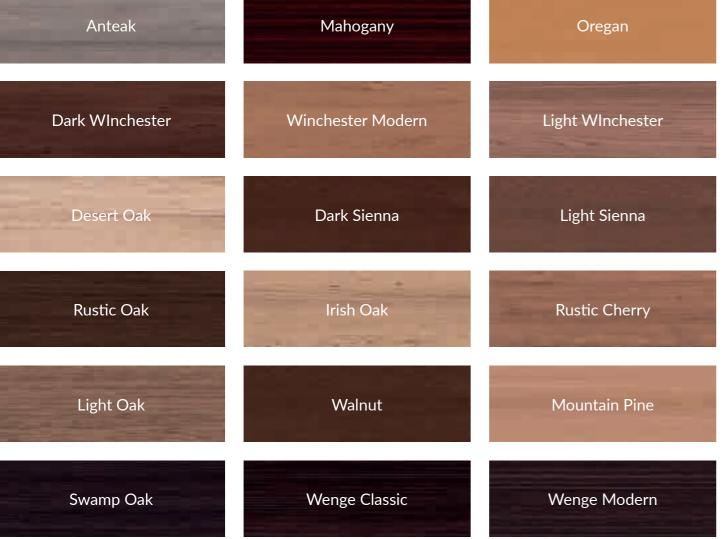
RAL7015 <u>SLATE G</u>REY RAL7030 STONE GREY RAL7038 AGATE GREY RAL7040 WINDOW GREY

RAL7035 LIGHT GREY RAL9006 WHITE ALUMINIUM RAL9007 GREY ALUMINIUM


<sup>\*\*\*</sup>Please note the colours illustrated are for reference purposes only.

For a closer representation of a colour please request a colour swatch\*\*\*









<sup>\*\*\*</sup>Please note the finishes illustrated are for reference purposes only. For a closer representation of a finish please request a colour swatch\*\*\*

<sup>\*\*\*</sup>Please note the finishes illustrated are for reference purposes only. For a closer representation of a finish please request a colour swatch\*\*\*









## Windows & Accessories

For manually operated doors, you can choose a colour coordinated high security locking device. Key operated from the outside, your lock can be positioned in either the middle, left or right-hand side of the door.

The handle insert for either the **Trend** series or **Prestige** series is available in white, silver, black, brown, green, grey, blue, red & ivory.





Where there is no other access into the garage, we offer an external manual release to allow the door to be opened in the event of a power failure.



Glazing for garage doors provides natural light, whilst contributing to the aesthetics of the door.

Windows are available for the **Trend** & **Prestige** series of sectional door, to suit any panel design you choose.

The external frame is supplied as standard in white. For frame and decorative inserts, choose the Georgian cross or Sunrise.


As an optional upgrade, window frames can be supplied in stainless steel or colour coded to suit the colour of the door panel.

Acrylic glazing available: Clear, Crystal Frosting and Smooth Opaque. or as an optional upgrade daimond or square leading is available.













39: Alutec











The Alutech Group of Companies is one of the leaders in the production of roller shutter systems and sectional garage doors systems in Western and Eastern Europe, and a leading manufacturer of aluminum profile systems in the CIS countries. The group has 5 manufacturing sites, in Germany and Belarus, with sales companies covering many parts of the world.

All sites are equipped with the most up-to-date, high-tech equipment, which includes automated painting lines, high quality slitting plants for aluminium and steel coil, modern efficient line for manufacturing sandwich panels for sectional doors, roll forming lines for insulated roller door lath, lines for extruded aluminium profiles, automated complex for die-casting aluminium components and modern lines for powder coating, one of the biggest lines for anodizing in CIS countries.

The quality management system in all group companies meets the requirements of ISO 9001 International standard in TUV CERT system, which is confirmed by the corresponding certificates.

Alutech Sectional doors perfectly combine comfort, security and safety to provide quality and style to complement your home.



























